

British Journal of Medicine & Medical Research 7(12): 1017-1025, 2015, Article no.BJMMR.2015.417 ISSN: 2231-0614



SCIENCEDOMAIN international

www.sciencedomain.org

Common High Altitudes Illnesses a Primer for Healthcare Provider

Vahid Mohsenin^{1*}

¹Department of Pulmonary, Critical Care and Sleep Medicine Yale School of Medicine, Yale University, New Haven, Connecticut, USA.

Author's contribution

The sole author designed, analyzed and interpreted and prepared the manuscript.

Article Information

DOI: 10.9734/BJMMR/2015/17501

Editor(s)

(1) Fuhong SU, ICU Laboratory, Erasme Hospital, Free University Brussels, Brussels, Belgium.

(1) Cuneyt Tetikkurt, Pulmonary Diseseas Department, Istanbul University, Turkey.

(2) Matias Carvalho Aguiar Melo, Department of Medical Sciences, Universidade Federal do Ceará, Brazil.
(3) Pietro Scicchitano, Murgia Hospital, Altamura Bari, Italy.

Complete Peer review History: http://www.sciencedomain.org/review-history.php?iid=952&id=12&aid=8862

Mini-review Article

Received 16th March 2015 Accepted 1st April 2015 Published 17th April 2015

ABSTRACT

Exposure to high altitude imposes significant strain on cardiopulmonary system and the brain. As a consequence, sojourners to high altitude frequently experience sleep disturbances, often reporting restless and sleepless nights.

At altitudes above 3,000 meters (9,800 ft) almost all healthy subjects develop periodic breathing especially during NREM sleep.

Sleep architecture gradually improves with increased NREM and REM sleep despite persistence of periodic breathing.

The primary reason for periodic breathing at high altitude is a hypoxic-induced increase in chemoreceptor sensitivity to changes in PaCO₂ – both above and below eupnea, leading to periods of apnea and hyperpnea.

Acetazolamide improves sleep by reducing the periodic breathing through development of metabolic acidosis and induced hyperventilation decreasing the plant gain and widening the PCO₂ reserve. This widening of the PCO₂ reserve impedes development of central apneas during sleep. Benzodiazepines and GABA receptor antagonist such as zolpidem improve sleep without affecting breathing pattern or cognitive functions.

Keywords: High altitude; acute mountain sickness; high altitude pulmonary edema; sleep disturbances.

1. INTRODUCTION

1.1 Exposure to High Altitude

Each year several million people worldwide travel from areas of low elevation to altitudes over 2.500 meters (8.000 ft). Empirically. 2.500 meters has been used as the threshold for highaltitude illnesses because of higher risk of development of acute mountain sickness (AMS). With the increasing popularity of mountain sports such as skiing, climbing, and snowshoeing, and the latest trend in adventure travel to places like the Andes and Himalayas, we can expect the incidence of high altitude exposure to continue to grow. These often rapid ascents of nonacclimatized individuals place them at an increased risk for AMS, insomnia and sleepdisordered breathing. Primary care providers are frequently being consulted for advice on prevention and treatment of high altitude-related illnesses by their patients planning trips to high altitude destinations. This review will focus on the diagnosis and management of these common disorders of high altitudes. The discussion on less common high altitude illnesses such as high altitude pulmonary edema (HAPE) or high altitude cerebral edema (HACE) is beyond the scope of this reviewed which is well covered by other authors [1].

1.2 Physiologic Adjustment to High Altitude

Primary among the changes in physical environment that attend the ascent to altitude is a

decrease in barometric pressure such that although the fractional concentration of O_2 is similar to that at sea level, O_2 tension—the product of fractional concentration and barometric pressure—is reduced (Fig. 1). This decreased O_2 tension of ambient air presents a threat to tissue oxygenation and elicits a series of responses that may act to minimize tissue hypoxia. These consist of increases in ventilation, cardiac output, circulating red cell concentration and adaptive changes in peripheral tissue, including increased spatial density of capillaries and mitochondria.

1.3 Acute Mountain Illness

AMS is the most common form of altitude illness, affecting, for example, 25% of all visitors sleeping above 2,500 meters (8,000 ft) in Colorado and up to 50% of individuals [2] ascending to higher altitudes. It may progress to life-threatening pulmonary and cerebral edema in a minority of individuals. The incidence of HAPE is 1 per 10,000 skiers in Colorado and up to 1 per 100 climbers at 4,300 meters (>14,000 ft). Fig. 2 depicts the development and progression of symptoms as the function of increasing altitude. Sojourners to altitude over 4,000 meters (13.123 ft) have detectable psychomotor, learning and special memory impairment. At extreme altitude above 7,500 meters (24,600 ft) one-third of climbers experience hallucinations. Those who have been above 6,000 meters (19,685 ft) have brain MRI changes in the form of white matter hyperintensities and cortical atrophy [3,4].

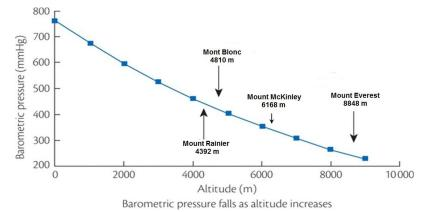


Fig. 1. Relationship between altitude and barometric pressure. Inspired oxygen pressures on the summits of Mount Rainier, Mont Blanc France, Mount McKinley (Denali) and Mount Everest are 82, 80, 61 and 43 mmHg, respectively

The diagnosis of AMS is based on the presence of headache and at least one of the following symptoms: poor appetite, nausea, vomiting, dizziness, fatigue, or sleep disturbance. A Lake Louise Score of 3 or greater out of a maximum score of 15 in the presence of headache denotes AMS (Table 1). There is evidence to suggest that the development of mild cerebral edema due to restricted cerebral venous drainage relative to increased cerebral blood flow in response to hypoxia and intracellular fluid shift is the underlying mechanisms for increased intracranial pressure and the development of high altitude headache and AMS [5]. Because there is so much individual variation in the rate of acclimatization and the risk of AMS, none of the general recommendations offers complete protection against AMS. However, the Himalayan Rescue Association with its more conservative guidelines of ascending no more than 300 meters/day with a rest day for every additional 600-900 meters (2,600 ft) and no single day gain greater than 800 meters will make it less likely to develop AMS [6].

1.4 Breathing in High Altitude

At altitudes above 3,000 meters (>9,800 ft) and with arterial oxygen saturation (SaO₂) <90%,

almost all healthy subjects experience periodic breathing during sleep. Periodic breathing at high altitude may also occur in wakefulness, especially during periods of drowsiness [7-9]. The key essential element in inducing periodic breathing is heightened chemosensitivity to hypoxia, involving both primary carotid body chemoreceptor simulations along with secondary effects of enhancing the central chemoreceptor sensitivity to CO₂ [10,11]. Apnea and periodic breathing during sleep occur within minutes of hypoxic exposure. As shown in the sleeping 4.300 soiourners to meter hyperventilation in response to the reduced arterial oxygen tension (PaO₂) occurs first, followed by oscillations in tidal volume and minute ventilation. Ventilatory acclimatization to altitude is the progressive increase in ventilation and and subsequent fall in PaCO₂ in the order of hours to days and months [12]. Although on balance, periodicity is usually evident early in sleep and during light stages, periodic breathing particularly during NREM sleep can persist despite improvement in sleep architecture [13].

1.5 Sleep in High Altitude

At altitudes over 4,000 meters (>13,000 ft), the duration and efficiency of sleep are reduced,

Table 1. Lake louise score for the diagnosis of Acute Mountain Sickness (AMS)

| Headache | No headache | 0 |
|---------------------------|----------------------------------|--------------|
| | Mild headache | 1 |
| | Moderate headache | 2 |
| | Severe headache | 3 |
| Gastrointestinal symptoms | None | 0 |
| | Poor appetite or nausea | 1 |
| | Moderate nausea/vomiting | 2 |
| | Severe nausea/vomiting | 3 |
| Fatigue/weakness | Not tired or weak | 0 |
| | Mild fatigue/weakness | 1 |
| | Moderate fatigue/weakness | 2 |
| | Severe fatigue/weakness | 3 |
| Dizziness/lightheadedness | Not dizzy | 0 |
| | Mild dizziness | 1 |
| | Moderate dizziness | 2 |
| | Severe dizziness, incapacitating | 3 |
| Difficulty sleeping | Slept as well as usual | 0 |
| | Did not sleep as well as usual | 1 |
| | Woke many times, poor sleep | 2 |
| | Could not sleep at all | 3 |
| | • | Total Score: |

A diagnosis of AMS is based on a total score of 3 or more from the questionnaire; a rise in altitude within the last 4 days; Presence of a headache PLUS; Presence of at least one other symptom

sleep onset time and amount of awake activity are increased and both slow wave sleep and rapid eye movement (REM) sleep are reduced [14]. However, after 3 nights at the same altitude there is improvement in sleep architecture with increases in slow wave sleep, REM sleep and a reduction in the arousal index (Fig. 3) [15]. In the Andes, South America, at an altitude of 4,330 meters (>14,000 ft) healthy natives have sleep duration and distribution of stages comparable to those in subjects at lower altitude [16]. However, these native highlanders have periodic breathing with cyclical oxygen desaturation and elevated hematocrit [17]. Similar observations have been made in Sherpas native to high altitude in Himalaya but not in Sherpas native to low altitude [18].

In summary, during the initial ascent to high altitudes sleep is disrupted and breathing pattern is periodic. However, after few nights at the same altitude sleep quality improves while period breathing persists. The latter is the process of acclimatization to maintain a relatively higher SaO₂ at high altitude that is also seen in high altitude natives.

2. PREVENTION AND TREATMENT

Patients with obstructive (asthma and chronic obstructive pulmonary disease) and restrictive (e.g., interstitial lung disease).

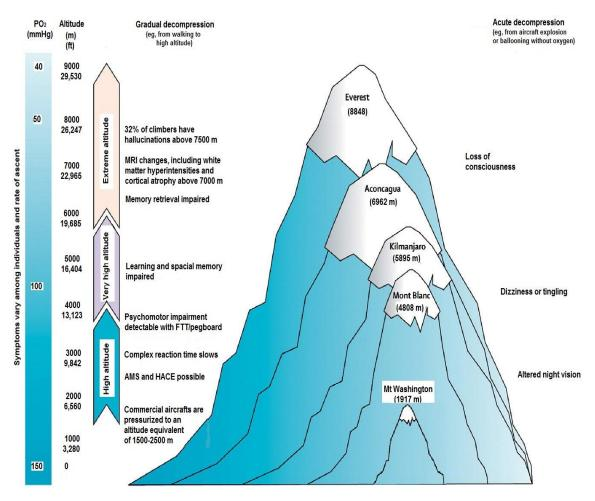


Fig. 2. The spectrum of high altitude symptoms and illnesses in relationship to high altitude exposure

(Based on Imbray et al. Progress in Cardiovascular Diseases; 2010;52:467-484)

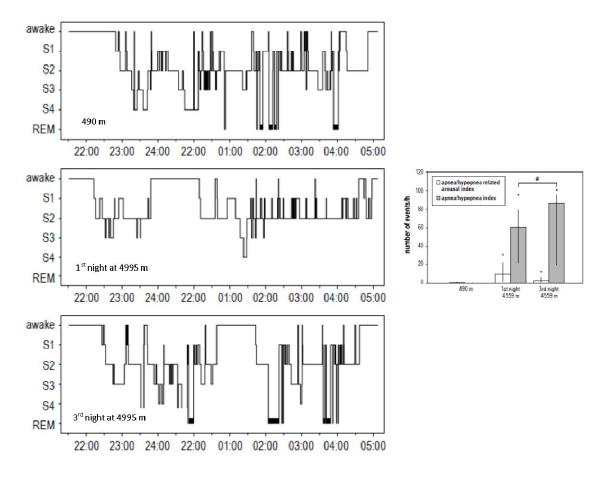


Fig. 3. A normal subject, who climbed to Regina Margherita hut at 4995 meters (>16,000 ft) within 24 hours, had a reduction in total sleep time, slow wave sleep, and REM sleep, and an increased number of arousals on polysomnography during the first night at 4995 meters compared to 490 m. Three days of acclimatization resulted in improvement in sleep architecture with increases in slow wave sleep, REM sleep and a reduction in the arousal index despite a further increase in apneas/hypopneas (inset), suggesting that periodic breathing was not the predominant cause of sleep disturbances at altitude

(Based on Nussbaumer-Ochsner et al. [11])

diseases as well those with pulmonary vascular disease are at high risk for exacerbation of their respiratory disorder at high altitude regardless of whether they have normal oxygen saturation at sea level [19]. In addition to exposure to hypoxia of high altitude, other atmospheric conditions such as dry and cold air can exacerbate their condition. Frequent use of inhaled bronchodilator prior to the trek and intense physical exertion during the treks increased the likelihood of asthma exacerbation [20]. However, studies of asthmatics at an altitude of 5,050 meters (16,568 ft) showed no worsening of asthma and decreased bronchial hyperresponsiveness, believed to be related to high corticosteroids and catecholamines circulating levels [21]. On the

other hand, acute exposure to high altitude can worsen bronchial hyperresponsiveness [22]. Asthma should be under good control and in stable state with adequate provision of medications before the trek to high altitude. Patients with respiratory disorders planning destinations to high altitude should be evaluated by healthcare providers knowledgeable in this area.

The best way to lower the risk of high altitude illnesses is by allowing the body to acclimatize which is a time-dependent process. Aerobic exercise training confers no advantage for acclimatization. In fact, highly fit individuals may increase the risk of developing high altitude

illnesses by ascending too rapidly. The Himalayan Rescue Association with its more conservative guidelines of ascending no more than 300 meters/day with a rest day for every additional 600-900 meters (2,600 ft) and no single day gain greater than 800 meters will make it less likely to develop AMS [6]. Staged, gradual ascent to high altitude is an effective way to prevent AMS and blunt sleep-related symptoms, but this may be inconvenient or not possible as in flying to high altitude research facilities or high altitude rescue operations. The treatment and prophylaxis of AMS and sleep abnormalities at high altitude are similar. Pharmacologic approaches include carbonic anhydrase inhibitors and hypnotic agents. Noninvasive positive pressure ventilation or dead-space breathing masks have also been evaluated as a possible treatment [23].

2.1 Acetazolamide

Acetazolamide, a carbonic anhydrase inhibitor, is the most common and best studied agent used for amelioration of AMS and sleep disturbance at high altitude [24-27]. For individuals who are susceptible to AMS or for whom a rapid ascent is necessary, acetazolamide is the drug of choice for pharmacologic prevention of AMS [1]. Acetazolamide, unlike other drugs, accelerates the rate of acclimatization rather than masking symptoms by reducing periodic breathing in sleep with improvement in SaO₂ [28,29]. Acetazolamide markedly improved both the mean level and the stability of arterial oxygenation during sleep and reduced the proportion of sleep time during which periodic breathing occurred [30-32]. Acetazolamide is a respiratory stimulant that causes metabolic acidosis and hyperventilation by increasing renal excretion of bicarbonate [33]. These changes mimic the natural process of acclimatization. An effective prophylactic dose of acetazolamide is 125 mg twice daily to be taken a day before ascent and continued for 2 days after the highest sleeping altitude [31,34]. However, it can speed recovery from AMS if taken after symptoms have developed. Allergic reactions to acetazolamide uncommon. As а non-antimicrobial sulfonamide, it does not cross-react with antimicrobial sulfonamides. However, it is best avoided by people with history of anaphylaxis to any sulfa. People with history of severe penicillin allergy have occasionally had allergic reactions to acetazolamide. Ibuprofen 600 mg every 8 hours was recently found to help prevent AMS, although it was not as effective

acetazolamide. However, it is an over-the-counter drug, inexpensive, and well tolerated.

2.2 Dexamethasone

Dexamethasone is effective for preventing and treating AMS and HACE, and perhaps HAPE as well [35]. Unlike acetazolamide, if the drug is discontinued at altitude before acclimatization, rebound can occur. Acetazolamide is preferable to prevent AMS while ascending, with dexamethasone reserved for treatment, as an adjunct to descent. The adult dose is 4 mg every 6 hours taken orally.

2.3 Nifedipine

Nifedipine prevents HAPE and ameliorates it as well [36]. For prevention, it is generally reserved for people with history of HAPE. The adult dose for prevention or treatment is 30 mg of extended release every 12 hours, or 20 mg every 8 hours by mouth. Descent to lower altitude is mandatory.

2.4 Benzodiazepines

Several studies suggest the safety and potential utility of benzodiazepines for the treatment of sleep disturbance of high altitude [14,37,38]. Temazepam (7.5 mg or 10 mg) shortened sleep latency, decreased arousals, increased sleep efficiency, increased REM sleep with subjectively better quality sleep in climbers sleeping above 4,000 meters (>13,000 ft) [14,38]. The nonbenzodiazepine sedative agents zolpidem (10 mg) and zaleplon (10 mg) have each been found to be effective in improving sleep architecture and consolidation at high altitude. A study of these agents at a simulated altitude of 4,000 meters (>13,000 ft), and another in trekkers at 3,613 meters (12,000 ft), showed that, compared with placebo, both agents improved sleep efficiency and decreased wakefulness, and that zolpidem increased slow wave sleep. Neither drug, however, had an effect on nocturnal respiratory pattern or SaO₂ nor decreased daytime cognitive or physical performance [39,40].

2.5 Other Modalities

Oxygen supplementation improves period breathing by lessening the hypoxic ventilatory drive. However, the issues with logistics of using oxygen at high altitude preclude its routine use except for the treatment of HAPE and high altitude cerebral edema. Promising effects of

other modalities to improve high altitude periodic breathing, including non-invasive ventilation and increasing dead space breathing remain to be further investigated in humans. The results of studies of *Ginko biloba* in prevention of AMS have been inconsistent. Acetazolamide is considered far superior prophylaxis for AMS prevention.

3. CONCLUSIONS

The sensation of disrupted sleep after ascent to high altitude is associated with frequent awakenings, which in part reflects sleep fragmentation by periodic breathing. Periodic breathing is an abnormal ventilatory pattern in which apneas and hypopneas alternate with periods of hyperventilation. The hypoxic stimulation of the peripheral chemoreceptors in high altitude increases the CO₂ chemosensitivity. This facilitates the development of central apneas when PaCO2 falls below the apnea threshold. Sleep disruption decreases with time at moderate altitude and is also considerably reduced by pretreatment with acetazolamide. Recent studies suggest that benzodiazepines and other hypnotic agents may improve sleep quality without apparent adverse effects [41]. Positive airway pressurization or increased dead space breathing by oronasal mask tends to improve periodic breathing and AMS scores.

DISCLOSURE

There is no conflict of interest to disclose.

CONSENT

It is not applicable.

ETHICAL APPROVAL

It is not applicable.

COMPETING INTERESTS

Author has declared that no competing interests exist.

REFERENCES

 Luks AM, McIntosh SE, Grissom CK, et al. Wilderness Medical Society consensus guidelines for the prevention and treatment of acute altitude illness. Wilderness Environ Med. 2010;21:146-55.

- Maggiorini M, Buhler B, Walter M, Oelz O. Prevalence of acute mountain sickness in the Swiss Alps. BMJ. 1990;301:853-5.
- Fayed N, Modrego PJ, Morales H. Evidence of brain damage after highaltitude climbing by means of magnetic resonance imaging. Am J Med. 2006;119:168e1-6.
- Zhang H, Lin J, Sun Y, et al. Compromised white matter microstructural integrity after mountain climbing: evidence from diffusion tensor imaging. High Alt Med Biol. 2012;13:118-25.
- Wilson MH, Davagnanam I, Holland G, et al. Cerebral venous system and anatomical predisposition to high-altitude headache. Ann Neurol. 2013;73:381-9.
- Zafren K, Honigman B. High-altitude medicine. Emerg Med clin North Am. 1997;15:191-222.
- 7. Bulow K. Respiration and wakefulness in man. Acta Physiol Scand Suppl. 1963;209:1-110.
- 8. Douglas CG, Haldane JS. The regulation of normal breathing. J Physiol. 1909;38:420-40.
- Douglas CG, Haldane JS. The causes of periodic or Cheyne-Stokes breathing. J Physiol. 1909;38:401-19.
- Blain GM, Smith CA, Henderson KS, Dempsey JA. Peripheral chemoreceptors determine the respiratory sensitivity of central chemoreceptors to CO(2). J Physiol. 2010;588:2455-71.
- Smith CA, Chenuel BJ, Henderson KS, Dempsey JA. The apneic threshold during non-REM sleep in dogs: sensitivity of carotid body vs. central chemoreceptors. J Appl Physiol. 2007;103:578-86.
- Robbins PA. Role of the peripheral chemoreflex in the early stages of ventilatory acclimatization to altitude. Respir Physiol Neurobiol. 2007;158:237-42
- Nussbaumer-Ochsner Y, Ursprung J, Siebenmann C, Maggiorini M, Bloch KE. Effect of short-term acclimatization to high altitude on sleep and nocturnal breathing. Sleep. 2012;35:419-23.
- 14. Nicholson AN, Smith PA, Stone BM, Bradwell AR, Coote JH. Altitude insomnia: studies during an expedition to the Himalayas. Sleep. 1988;11:354-61.

- Nussbaumer-Ochsner Y, Schuepfer N, Ursprung J, Siebenmann C, Maggiorini M, Bloch KE. Sleep and breathing in high altitude pulmonary edema susceptible subjects at 4,559 meters. Sleep. 2012;35:1413-21.
- Coote JH, Stone BM, Tsang G. Sleep of Andean high altitude natives. Eur J Appl Physiol Occup Physiol. 1992;64:178-81.
- Coote JH, Tsang G, Baker A, Stone B. Respiratory changes and structure of sleep in young high-altitude dwellers in the Andes of Peru. Eur J Appl Physiol Occup Physiol. 1993;66:249-53.
- Lahiri S, Maret K, Sherpa MG. Dependence of high altitude sleep apnea on ventilatory sensitivity to hypoxia. Respir Physiol. 1983;52:281-301.
- Cogo A, Fischer R, Schoene R. Respiratory diseases and high altitude. High Alt Med Biol. 2004;5:435-44.
- Golan Y, Onn A, Villa Y, et al. Asthma in adventure travelers: a prospective study evaluating the occurrence and risk factors for acute exacerbations. Arch Intern Med. 2002;162;2421-6.
- Cogo A, Basnyat B, Legnani D, Allegra L. Bronchial asthma and airway hyperresponsiveness at high altitude. Respiration; international review of thoracic diseases. 1997;64:444-9.
- Dagg KD, Thomson LJ, Clayton RA, Ramsay SG, Thomson NC. Effect of acute alterations in inspired oxygen tension on methacholine induced bronchoconstriction in patients with asthma. Thorax. 1997;52:453-7.
- 23. Johnson PL, Popa DA, Prisk GK, Edwards N, Sullivan CE. Non-invasive positive pressure ventilation during sleep at 3800 m: Relationship to acute mountain sickness and sleeping oxyhaemoglobin saturation. Respirology. 2010;15:277-82.
- 24. Cain SM, Dunn JE, 2nd. Low doses of acetazolamide to aid accommodation of men to altitude. J Appl Physiol. 1966;21:1195-200.
- Forward SA, Landowne M, Follansbee JN, Hansen JE. Effect of acetazolamide on acute mountain sickness. N Engl J Med. 1968;279:839-45.
- Hackett PH, Rennie D, Levine HD. The incidence, importance, and prophylaxis of acute mountain sickness. Lancet.

- 1976;2:1149-55.
- Swenson ER. Carbonic anhydrase inhibitors and ventilation: a complex interplay of stimulation and suppression. Eur Respir J. 1998;12:1242-7.
- 28. Lahiri S, Data PG. Chemosensitivity and regulation of ventilation during sleep at high altitudes. Int J Sports Med. 1992;13 Suppl.1:S31-3.
- Sutton JR, Gray GW, Houston CS, Powles AC. Effects of duration at altitude and acetazolamide on ventilation and oxygenation during sleep. Sleep. 1980;3:455-64.
- Sutton JR, Houston CS, Mansell AL, et al. Effect of acetazolamide on hypoxemia during sleep at high altitude. N Engl J Med. 1979:301:1329-31.
- 31. Basnyat B, Gertsch JH, Johnson EW, Castro-Marin F, Inoue Y, Yeh C. Efficacy of low-dose acetazolamide (125 mg BID) for the prophylaxis of acute mountain sickness: a prospective, double-blind, randomized, placebo-controlled trial. High Alt Med Biol. 2003;4:45-52.
- 32. Fischer R, Lang SM, Leitl M, Thiere M, Steiner U, Huber RM. Theophylline and acetazolamide reduce sleep-disordered breathing at high altitude. Eur Respir J. 2004;23:47-52.
- Javaheri S. Acetazolamide improves central sleep apnea in heart failure: a double-blind, prospective study. Am J Respir Crit Care Med. 2006;173:234-7.
- 34. Van Patot MC, Leadbetter G, 3rd, Keyes LE, Maakestad KM, Olson S, Hackett PH. Prophylactic low-dose acetazolamide reduces the incidence and severity of acute mountain sickness. High Alt Med. Biol. 2008:9:289-93.
- Ellsworth AJ, Meyer EF, Larson EB. Acetazolamide or dexamethasone use versus placebo to prevent acute mountain sickness on Mount Rainier. Western J Med. 1991;154:289-93.
- Bartsch P, Maggiorini M, Ritter M, Noti C, Vock P, Oelz O. Prevention of high-altitude pulmonary edema by nifedipine. N Engl J Med. 1991;325:1284-9.
- Dubowitz G. Effect of temazepam on oxygen saturation and sleep quality at high altitude: randomised placebo controlled crossover trial. BMJ. 1998;316:587-9.
- 38. Tanner JB, Tanner SM, Thapa GB, et al. A

- randomized trial of temazepam versus acetazolamide in high altitude sleep disturbance. High Alt Med Biol. 2013;14:234-9.
- Beaumont M, Batejat D, Coste O, et al. Effects of zolpidem and zaleplon on sleep, respiratory patterns and performance at a simulated altitude of 4,000 m. Neuropsychobiology. 2004;49:154-62.
- Beaumont M, Batejat D, Pierard C, et al. Zaleplon and zolpidem objectively alleviate sleep disturbances in mountaineers at a 3,613 meter altitude. Sleep. 2007;30:1527-33.
- 41. Luks AM. Which medications are safe and effective for improving sleep at high altitude? High Alt Med Biol. 2008;9:195-8.

Peer-review history:

The peer review history for this paper can be accessed here: http://www.sciencedomain.org/review-history.php?iid=952&id=12&aid=8862

^{© 2015} Mohsenin; This is an Open Access article distributed under the terms of the Creative Commons Attribution License (http://creativecommons.org/licenses/by/4.0), which permits unrestricted use, distribution, and reproduction in any medium, provided the original work is properly cited.