

Asian Journal of Medical Principles and Clinical Practice

Volume 7, Issue 1, Page 104-113, 2024; Article no.AJMPCP.112703

Hepatitis B Virus Vaccination Awareness and Coverage among Adults Attending Ophthalmology Clinic in Southeast, Nigeria

Arinze Anthony Onwuegbuna a*, Akunne Ijeoma Apakama a, Ugochukwu Anthony Eze b, Chidiebele Malachy Ezeude c,

Bernard Chukwunonyerem Ochiogu d,

Anthonia Chinyelu Udeaja d,

Emeka Akujuobi Chianakwalam e,

Charles Chukwudi Uzozie ^a, Christiana Onyinye Ubaka ^f, Chisom God'swill Chigbo ^g and George Uchenna Eleje ^h

^a Department of Ophthalmology, Nnamdi Azikiwe University, Awka, Nigeria.
 ^b Department of Ophthalmology, Federal Medical Centre, Asaba, Nigeria.
 ^c Department of Internal Medicine, Nnamdi Azikiwe University, Awka, Nigeria.
 ^d Ophthalmology Unit, Department of Surgery, Chukwuemeka Odumegwu Ojukwu University, Awka, Nigeria.

e Department of Ophthalmology Federal Medical Centre Umuahia, Nigeria.

f St. Joseph Eye Hospital Mgbirichi, Owerri, Nigeria.

⁹ School of public Health, University of Port-Harcourt, Nigeria.

^h Department of Obstetrics and Gynecology, Faculty of Medicine, Nnamdi Azikiwe University, Awka, Nigeria.

Authors' contributions

This work was carried out in collaboration among all authors. Authors AAO and GUE, AIA design the study. Author CGC analyses the study. Authors AAO, GUE, CGC, EAC, UAE, CME writing the study. Authors AAO, GUE, UAE, BCO, ACU, CCU supervision the study and Author COU contributed to the interpretation of the analyses and writing of the manuscript. All authors read and approved the final manuscript.

Article Information

Open Peer Review History:

Original Research Article

Received: 08/12/2023 Accepted: 12/02/2024 Published: 26/02/2024

ABSTRACT

Background: Hepatitis B virus (HBV) is a public health problem affecting millions of people globally and causing severe morbidity and mortality. Sub-Saharan Africa is an endemic region for HBV. But this infection is preventable.

Aim: To determine hepatitis B virus vaccination awareness and coverage among adults attending ophthalmology clinic in Anambra State, Nigeria.

Methods: This was a prospective, descriptive, cross-sectional survey to determine hepatitis B vaccination awareness and coverage among adults attending ophthalmology clinic in Anambra State, Nigeria using a pretested, self-administered and interviewer-administered semi-structured questionnaire. Information such as sociodemographics, awareness and knowledge of hepatitis B infection and hepatitis B vaccination were collected and analyzed using descriptive variables and tests of significance.

Results: A total of 264 participants were enrolled having met the inclusion criteria. There were 110(41.7%) males and 154(58,3%) females with a ratio of 1:1.4, and the age range of 20-87 years. The mean age was 60.6 years \pm 14.8 years. Majority of the participants 96.6 % (n=255) were aware of HBV infection. However, 245(89.4%) do not know how HBV is transmitted. Also, 184(69.7%) do not know about HBV vaccination while 61(23.1%) subjects had received HBV vaccination at least once. Lack of awareness of vaccine is the main reason for not being vaccinated against HBV.

Conclusion: Hepatitis B vaccination coverage among adult patients attending ophthalmology clinic in Nigeria is poor. This is mostly due to lack of awareness of HBV vaccination.

Keywords: Eye clinic; HBV; Nigeria; vaccine coverage.

1. INTRODUCTION

Hepatitis B virus (HBV) as a public health issue, is an important cause of morbidity and mortality worldwide affecting about 260 million people and responsible for about 820,000 deaths annually worldwide. Twenty five percent of chronic hepatitis B infections progress to liver cancer while many HBV infected persons remain asymptomatic and hence potential carriers of the disease among the general population [1]. Even though HBV infection occurs worldwide, low- and middle-income countries bear the greatest burden, especially countries in the West and East Africa [2,3]. Hepatitis B virus is highly endemic in Nigeria, and unfortunately, a good number of HBV carriers are not aware of their serostatus [4,5]. HBV is transmitted by carriers through unprotected sex, needlestick injuries, blood transfusion and transfusion blood products, use of contaminated sharp objects and instruments and sharing of needles among drug addicts while babies of infected mothers, health workers, sex workers and their patronisers are also at increased risk of contracting HBV [6,7].

Currently, there is a global target towards the elimination of HBV in the year 2030. The strategies for elimination of HBV infection include strengthening detection and treatment of HBV infection, improving vaccination programs, increasing programs for prevention of mother-to-child transmission of HBV and enhancing the safety of injections, blood and blood products [8,9]. Enhancing access to HBV vaccination and improving efforts towards prevention of mother-to-child transmission is another vital strategy for eliminating HBV infection and reduction of mortality associated with the disease [10]. But pregnant women's HBV vaccination coverage in Nigeria is poor [11].

According to the World Health Organization, vaccination against HBV is considered complete after at least three doses (24hours after birth, 1 month and at 6 months) of the vaccine is received [12]. In the past different studies have been conducted in Nigeria to assess the awareness, and coverage of HBV Vaccine among different population groups [11,13]. A national pilot study in 2021 conducted among

women attending antenatal clinics across the country reported that 13.2% had received at least one dose of HBV vaccine with only 5% having got 3 doses [11]. Lack of awareness and non-availability of vaccine were the reasons adduced for the poor coverage.

To achieve this ambitious target, it is necessary to assess the HBV vaccination coverage of all adults in highly endemic area like Nigeria, and create more awareness of this public health disease at every given opportunity, including the ophthalmology clinics. This is because the prevalence of blood-borne viral infections like HBV, HCV and HIV is also high among ophthalmology clinic patients [14-17]. This study therefore was aimed to determine the HBV awareness and vaccination coverage among adults attending ophthalmology clinic in Onitsha, Anambra State Nigeria.

2. MATERIALS AND METHODS

Study design: A cross-sectional study.

Study population: The study was conducted among adults attending outpatient ophthalmology clinic that offer primary, secondary, and tertiary eye care services to people within and outside Anambra state, Nigeria.

Study site: City of Refuge Specialist Eye clinic which offers primary, secondary, and tertiary eye care services to people within and outside Anambra state, Nigeria.

Sample size determination: The sample size was estimated using the formular, $n=Z^2p(1-p)/d^2$ n is the desired sample size, Z is the statistics corresponding to the confidence level (At 95% confidence level, Z=1.96), d is degree of accuracy desired, set at 5%(0.05),p=0.7%[5], n=162. Adding 10% attrition rate n=162+16=178. However, we enrolled 264 subjects.

Inclusion criteria: All adult patients who gave their consent for the study.

Exclusion criteria: Adult patients who did not give consent for the study.

Sample technique: Convenient sampling technique.

Study outcome measures: The HBV vaccination awareness and coverage among adults attending ophthalmology clinic in Onitsha, Anambra State Nigeria

Procedures involved: Δ pretested questionnaire was administered to consenting patients. gender. Information like age, occupation marital status, place of residence, educational level. awareness vaccination, number of doses of HBV vaccination received and exposures to risk factors to HBV infection were collected and analyzed.

Data Processing and Statistical Analysis: All collected data were entered and cleaned by Excel spreadsheet. The cleaned data were exported to SPSS version 26.0 statistical software IBM Corporation for analysis. Both univariate and bivariate analysis were conducted on the variables. Continuous variables were presented using mean, median and standard deviation, while categorical variables were described by frequency and proportion; and presented using tables and figures. For the bivariate analysis using Chi-square test, p-value of < 0.05 was considered statistically significant.

3. RESULTS

A total of 264 participants were enrolled having met the inclusion criteria. The sociodemographics of study participants was shown in Table 1. There were 110(41.7%) males and 154(58,3%) females with a ratio of 1:1.4, and the age range of 20-87 years. The mean age was 60.6 years \pm 14.8 years.

Table 2 shows the awareness of HBV among patients attending specialist Eye Clinic. Majority of the participants 96.6%(n=255) were aware of HBV infection. Fig. 1: shows patients' response on how HBV is transmitted with 89.4 % of patients (respondents) indicating that they do not know the mode of transmission of the virus.

Table 3 shows the knowledge of vaccination of HBV among patients attending specialist Eye clinic. However, 245(89.4%) do not know how HBV is transmitted. Also, 184(69.7%) do not know about HBV vaccination while 61(23.1%) subjects had received HBV vaccination at least once.

Fig. 2 shows the distribution of responses on the reception of HBV vaccine among participants. A total of 61 (23.1%) participants have been vaccinated against HBV. Fig. 3 shows the distribution of responses of participants who received HBV vaccine based on number of doses. From Fig. 3, 12(19.7%) participants received at least 3 doses of HBV vaccine.

Fig. 4: Show the responses of 203 respondents on why they did not receive HBV Vaccine.

From Fig. 4, 203 (76.9%) respondents out of 264 have never been vaccinated against HBV. The major reasons for this were lack of awareness among 127 (62.3%) and lack of interest among 55 (27.1%).

Table 4 shows the association of the sociodemographics data of the respondents and knowledge of HBV and reception of HBV vaccine. There as a significant difference between age, occupation and responses for mode of HBV transmission as well as difference between occupation, residence and vaccination against HBV

4. DISCUSSION

To the best of the authors' knowledge, this is the first study in Nigeria reporting on the HBV vaccination awareness and coverage among adults attending ophthalmology clinic in Nigeria. Overall, HBV vaccination coverage in this study

is abysmal while poor awareness of availability of the vaccine is the major reason for poor uptake. Several studies have reported poor HBV vaccine coverage in other nations [11,19-21]. Some of the factors responsible for poor HBV vaccination uptake include high cost, unavailability of HBV vaccine, lack of awareness of HBV vaccine availability, fear of side effects and lack of time. Lack of awareness of HBV vaccine is the main reason for the low vaccine coverage in this study. This is similar to what was earlier reported by Eleje et al in a national pilot study conducted among women attending antenatal clinics in Nigeria [11]. Despite high level of awareness of HBV infection (96.5%) in this study, 69.7% of the study participants were not aware of HBV vaccine. This indicates the urgent need to promote awareness of HBV vaccine and its accessibility in our environment. Hepatitis b vaccination is a major strategy in controlling morbidity and mortality arising from HBV infection. High awareness of a virus and poor knowledge of its transmission been previously reported for COVID-19 in Nigeria [22].

Table 1. Socio demographics of study participants

Variable	Frequency(n=264)	Percentage%	
Gender			
Female	154	58.33	
Male	110	41.67	
Age range (years)			
20-34 years	19	7.20	
35-49 years	47	17.80	
50-64 years	99	37.50	
≥65years	99	37.50	
Mean Age	60.60 ± 14.75		
Range	20 – 87 years		
Ethnicity			
Delta	1	0.38	
Igbo	263	99.62	
Religion			
Christian	262	99.24	
Pagan	2	0.76	
Occupation			
Civil Servant	35	13.26	
Artisan	46	17.42	
Student	6	2.27	
Trader	106	40.15	
Unemployed	71	26.89	
Residence			
Rural	17	6.44	
Urban	247	93.56	
Level of Education			
None	21	7.95	

Variable	Frequency(n=264)	Percentage%	
Post Graduate	9	3.41	
Primary Education	127	48.11	
Secondary Education	61	23.11	
Tertiary Education	46	17.42	
Marital Status			
Divorced	2	0.76	
Married	165	62.50	
Single	14	5.30	
Widow	83	31.44	
Total	264	100	

Table 2. The Awareness of HBV among Patients Attending Ophthalmology Clinic

Variable	Frequency (n=264)	Percentage%
Heard about Hepatitis B Virus Infection?		
No	9	3.41
Yes	255	96.59

Table 3. Knowledge of vaccination of HBV among patients attending ophthalmology clinic

Variable	Frequency(n=264)	Percentage%
Heard about Hepatitis B Vaccination?		
No	80	30.30
Yes	184	69.70
Received Hepatitis B Vaccination?		
No	179	67.80
Unknown	24	9.09
Yes	61	23.11
If Received Hepatitis B Vaccination? Is No, Why		
Did not meet up	14	5.30
Have not heard	127	48.11
No chance	7	2.65
Not interested	55	20.84
If Received Hepatitis B Vaccination? Is yes, how old were you		
when you took it?		
8-24 years	4	1.52
25-42 years	17	6.44
43-60 years	30	11.36
>61 years	9	3.41
No response	204	77.27
How many doses of Hepatitis B Vaccine have you received?		
1 dose	39	14.77
2 doses	9	3.41
3 doses	9	3.79
No response	204	77.27
More than 3 doses	3	1.14%
When did you receive the last dose of hepatitis B Vaccine?		
1-3 months ago	1	0.38
4-6 months ago	1	0.38
I Don't know	8	3.03
No response	204	77.27
More than 6 months ago	50	18.94

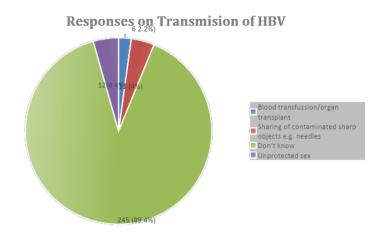


Fig. 1. Shows patients' response on HBV transmission

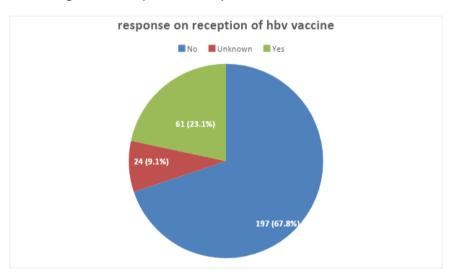


Fig. 2. The distribution of responses on the reception of HBV vaccination among participants

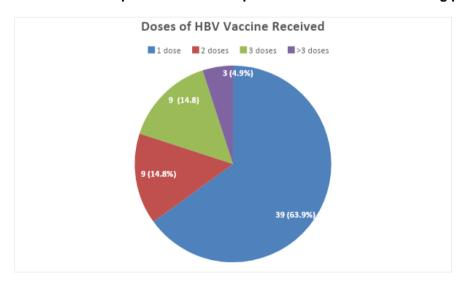


Fig. 3. Showing the distribution of responses of participants who received HBV vaccine based on number of doses

Table 4. Association of the sociodemographic data of the respondents and knowledge of HBV and reception of HBV vaccine

Sociodemographics Data			Interest Related to Know f HBV Vaccine and Acceptan	,
	Heard HBV	of How HBV transmitted	is Knowledge of HBV Vaccine	Reception of HBV Vaccine
Age	0.252	*0.016	0.569	0.970
Sex	0.390	0.536	0.651	0.109
Ethnicity	0.851	1.000	0.509	0.992
Occupation	1.000	*0.000	0.388	*0.000
Residence	0.561	0.985	0.530	*0.004
Level of education	0.469	*0.021	0.387	0.077
Marital status	0.963	0.004	0.117	0.889

*-P<0.05=significant

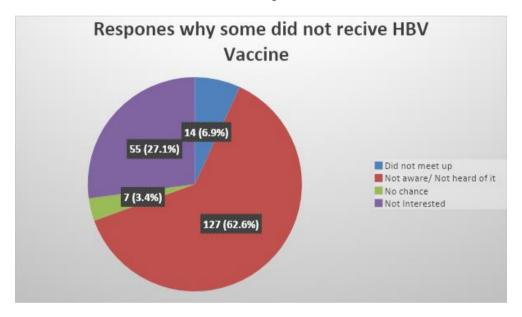


Fig. 4. The responses of 203 respondents on why they did not receive HBV vaccine

There was a significant difference between age, educational status, occupation and knowledge of how HBV is transmitted, p-value =0.016, 0.021 and <0.001 respectively. This suggests an association between younger age, level of education attained, certain occupations and better knowledge of mode of viral transmission. This study has a predominantly older population with almost 40% ≥ 65 years. However, it is expected that younger people are more likely to have formal education and better exposure and correct information than people. Access to formal education and correct information is likely to determine the occupation of an individual such as civil service. Again, the most common reason for poor vaccine uptake was lake of awareness on the availability of HBV vaccine. Therefore, it is expected that formal education will guaranty access to quality in formation knowledge of available vaccine and their advantages.

Furthermore, there was a significant difference between participants occupation, place of residence (rural or urban) an uptake of HBV vaccine, p-value < 0.001 and = 0.004stated in the previous respectively. As paragraph, better education determines the quality of information and choices and a person's choices. This is also true for type of one's occupation and this also influences one's exposure and choices. Also people whore side in the urban setting are likely to have better education and access to quality information. A national survey conducted among health workers to determine HBV vaccination coverage reported a coverage of between 36.2% and 59.5% [13]. Though this may be considered low for health workers, considering their knowledge and the occupational hazards they are exposed to, it is higher than that in other adult populations in the country such as21.0% previously reported in a national cross-sectional pilot study among women attending antenatal clinic [11]. Even among the health workers, the doctors had the highest had the highest coverage [13]. This is in keeping with the associations suggested by this study between level of education, occupation and knowledge of mode of HBV transmission, and that between occupation and vaccine uptake.

Another important reason for the poor coverage in Nigeria is lack of interest. Vaccine hesitancy is an age long problem and an important barrier to vaccine coverage for HBV and other viruses [23-25]. Vaccine hesitancy has been listed by the WHO as one of the top 10 challenges to global health [25].

There is also poor knowledge of HBV transmission among the study participants. Some studies have also reported poor knowledge of HBV infection. This has been demonstrated to be responsible for poor attitude towards HBV vaccination [26-28]. Improved knowledge of any disease greatly affects health seeking behavior of the affected individual, Age, neither gender nor educational attainment were significantly associated HBV with knowledge of transmission. This underscores the need for massive HBV health education among the general population in our environment as well as in eye clinics.

The global target for HBV elimination is 2030, which is a few years from now. Unless there are concerted efforts towards improving HBV vaccination availability and coverage, HBV infection detection and treatment, the 2030 target may become elusive.

Possible limitations of this study include the fact that we could not obtain information on some wrong modes of HBV transmission due to our study design and the way the questionnaire was structured as there was no open ended question. Also, in-depth insight on some issues and some possible factors related to the low vaccine uptake in this population. A qualitative study would have provided this. We can for conclude by suggesting it future researchers or a potential gap the team can consider. Despite these, the study provides verifiable data needed for more HBV vaccination advocacy.

4. CONCLUSION

The HBV vaccination coverage in this study is poor despite the endemicity of HBV in Nigeria.

The implication is that health workers are at high risk of contracting this disease. There is need to increase both awareness and access to HBV vaccination.

CONSENT

The authors report no conflicts of interest concerning this work.

ETHICAL APPROVAL

Ethical approval was obtained from the Chukwuemeka Odumegwu Ojukwu University Teaching Hospital, Awka, with identification number COOUTHWU/CMAC/ETH.C/VOL.1/FN: 04/296 and date of ethical approval was 13/9/23. Permission letter was granted from the authority of City of Refuge Specialist Eye clinic, Nigeria.

FUNDING STATEMENT

This work was self-funded by the Researchers.

ACKNOWLEDGMENTS

We want to thank data collectors for their dedication and cooperation throughout the data collection process. Finally, we would like to express our appreciation to the study participants without whom the study could not be realized.

COMPETING INTERESTS

Authors have declared that no competing interests exist.

REFERENCES

- CDC. Fast facts on global hepatitis; 2022. Available: Https://Www.Cdc.Gov/Globalheal th/Immunization/Diseases/Hepatitis-B/Data/Fast-Facts.Html Accessed on August 8.2023.
- Zeng DY, Li JM, Lin S, Dong X, You J, Xing QQ, et al. Global burden of acute viral hepatitis and its association with socioeconomic development status, 1990-. J Hepatol. 2021;75(3):547-556. DOI: 10.1016/j.jhep.2021.04.035
 - Accessed on Epub 2021 May 4.
- 3. Sonderup MW, Spearman CW. Global disparities in hepatitis b elimination-a focus on Africa. Viruses. 2022;3;14(1):82. DOI: 10.3390/v14010082

- Malu AO, Borodo MM, Ndububa DA, et al. Hepatitis B and C treatment guidelines for Nigeria. Niger J Gastroenterol Hepatol. 2015;7(2):63-75
- Olayinka AT, Oyemakinde A, Balogun MS, Ajudua A, Nguku P, Aderinola M, et al. Seroprevalence of Hepatitis B Infection in Nigeria: A National Survey. Am J Trop Med Hyg. 2016;95(4):902-907.
 DOI: 10.4269/ajtmh.15-0874. Epub 2016 Aug 15.
- Okonkwo UC, Okpara H, Otu A, Ameh S, Ogarekpe Y, Osim H,et al Prevalence of hepatitis B, hepatitis C and human immunodeficiency viruses, and evaluation of risk factors for transmission: Report of a population screening in Nigeria. S Afr Med J. 2017;107(4):346-351.
 DOI: 10.7196/SAMJ.2017.v107i4.12198
- Eleje GU, Onubogu CU, Fiebai PO, Mbachu II, Akaba GO, Loto OM,et al. 7. Triplex Infection in Pregnancy Collaboration Group1-36. Mother-to-child transmission of human immunodeficiency virus, hepatitis B virus and hepatitis C virus among pregnant women with single, dual triplex infections human or of immunodeficiency virus, hepatitis B virus and hepatitis C virus in Nigeria: A systematic review and meta-analysis. SAGE Open Med. 2022:10. DOI: 10.1177/20503121221095411
- Posuwan N, Wanlapakorn N, Sintusek P, Wasitthankasem R, Poovorawan K, Vongpunsawad S, Poovorawan Y. Towards the elimination of viral hepatitis in Thailand by the year 2030. J Virus Erad. 2020;6(3):100003.
 DOI: 10.1016/j.jve.2020.100003
- 9. Pol S, Lair-Mehiri L, Vallet-Pichard A. Is elimination of HCV realistic by 2030: *France*. Liver Int. 2021;41 Suppl1:45-49. doi: 10.1111/liv.14862.
- Eleje GU, Loto OM, Usman HA, Onubogu CU, Fiebai PO, Akaba GO, et al. A Systematic Review and Meta-Analysis of the Prevalence of Triplex Infections (Combined Human Immunodeficiency Virus, Hepatitis B Virus, and Hepatitis C Virus) among Pregnant Women in Nigeria. Obstet Gynecol Int. 2023;17; 2023:3551297.
 - DOI: 10.1155/2023/3551297
- Eleje GU, Akaba GO, Mbachu II, Rabiu A, Loto OM, Usman HA, et al.; Triplex Infection in Pregnancy Collaboration Group. Pregnant women's hepatitis B

- vaccination coverage in Nigeria: A national pilot cross-sectional study. Ther Adv Vaccines Immunother.2021;9. DOI: 10.1177/25151355211032595
- 12. Hepatitis B Foundation: Hepatitis B Vaccine Schedules; 2022. Available:https://www.hepb.org. Accessed December 10, 2023.
- Issa A, Ayoola, YA., Abdulkadir, M.B. et al. Hepatitis B vaccination status among health workers in Nigeria: A nationwide survey between January to June 2021. Arch Public Health. 2023; 81:123.
 Available:https://doi.org/10.1186/s13690-023-01142-y
- Onwuegbuna AA, Chianakwalam AA, Amobi MB, Apakama AA, Okosa MC, Chigbo CG, et al. Prevalence of Hepatitis B virus Infection Among Cataract Patients in South-East Nigeria. J of Oph and Res. 2021;4:221-230
- OnwuegbunaAA, Amobi MB, Chianakwal am EA, Okosa MC, Apakama AI, Chigbo CG, et al. Prevalence of blood borne viral infections among glaucoma patients in south-east, Nigeria. Magna Scientia Advanced Research and Reviews. 2022; 05(01):001–009.
- Onwuegbuna AA, Apakama AI, Okosa MC, Chianakwalam EA, Amobi MB, Chigbo CG, et al. Seroprevalence of HIV infection among cataract surgery patients in southeast Nigeria: A retrospective crosssectional study. Magna Scientia Advanced Biology and Pharmacy. 2021; 03(02): 001– 008
- Onwuegbuna AA, Apakama AI, Chianakwalam CE, Chigbo CG, Eleje GU. Pattern of HIV, Hepatitis B and Hepatitis C Viral Infections among Pterygium Patients in Onitsha, Nigeria. Trop J Med Res. 2023; 22(1):41-48.
- Onwuegbuna AA, Amobi MC, Chianakwalam EA, Okosa CM, Apakama AI, Chigbo CG, et al. Rates of Hepatitis C Virus Infection Among Cataract Patients in a Specialist Health Facility in South-East Nigeria. J Surg Res. 2021;04(03):399–405.
- 19. Tsachouridou O, Georgiou A, Naoum S, Vasdeki D, Papagianni M, Kotoreni G, Forozidou E, Tsoukra P, Gogou C, Chatzidimitriou D, Skoura L, Zebekakis P, Metallidis S. Factors associated with poor adherence to vaccination against hepatitis viruses, streptococcus pneumoniae and seasonal influenza in HIV-infected adults.

- Hum Vaccin Immunother. 2019;15(2):295-304.
- DOI: 10.1080/21645515.2018.1509644
- Ali AS, Hussein NA, Elmi EOH, Ismail AM, Abdi MM. Hepatitis B vaccination coverage and associated factors among medical students: a cross-sectional study in Bosaso, Somalia, 2021. BMC Public Health. 2023;23(1):1060.
 - DOI: 10.1186/s12889-023-15992-2
- Gagneux-Brunon A, Fresard A, Lucht F, Botelho-Nevers E. Vaccine coverage in PLWH: disparities and potential impact of vaccine hesitancy. Hum Vaccin Immunother. 2019;15(2):305-306. DOI:10.1080/21645515.2018.1534517. Epub 2018 Oct 25.
- 22. Eze U, Osiyemi A, Alao A, Ndoh K, Ibisola B, Ude N, Onwuliri C, Chime A, Ogbor E, Abdullahi A. COVID-19 Pandemic: A Survey of its Knowledge and Risk Perception among Nigerians. Niger Med J 2023; 64(1): 80-86
- 23. Afolabi IB, Aremu AB, Maidoki LA, Atulomah NO. Predictors of Hepatitis B Virus Infection Vaccine Hesitancy Among Pregnant Women Attending Antenatal Care at Lubaga Hospital, Kampala, Uganda. Int J Womens Health. 2022, 17;14:1093-1104.
- 24. Bigica A. Vaccine Hesitancy Among the Top Barriers to Hepatitis Eradication (2023).

- Available:https://www.contagionlive.com. Accessed December 10, 2023.
- 25. Vraga EK, Brady SS, Gansen C, Khan EM, SL, Bennis Nones Tang M. Srivastava J, Kulasingam S. A review of HPV and HBV vaccine hesitancy, intention, uptake in the era of social and media COVID-19. and Elife. 2023;12:e85743.
- Dagnew M, Million Y, Destaw B, Adefris M, 26. Tiruneh M. Knowledge. Moges F, Attitude, and Associated Factors Towards Vertical Transmission of Hepatitis B Virus Pregnant Women Among Attending Care Tertiary Antenatal in Hospitals in Amhara Region, Northwest Ethiopia: A Cross-Sectional Study. Int J Womens Health. 2020 Oct :859-868.
 - DOI: 10.2147/IJWH.S273560
- 27. Han Z, Yin Y, Zhang Y, Ehrhardt S, Thio CL, Nelson KE, Bai X, Hou H. Knowledge of and attitudes towards hepatitis B and its transmission from mother to child among pregnant women in Guangdong Province, China. PLoS One. 2017;12(6): e0178671.
 - DOI: 10.1371/journal.pone.0178671
- Okonkwo U, Otu A, Ameh S, Okpara H. Public Awareness of Hepatitis B Virus Infection in Cross River State, Nigeria: A Population-Based Survey. West Afr J Med. 2018;35(2):79-84

© Copyright (2024): Author(s). The licensee is the journal publisher. This is an Open Access article distributed under the terms of the Creative Commons Attribution License (http://creativecommons.org/licenses/by/4.0), which permits unrestricted use, distribution, and reproduction in any medium, provided the original work is properly cited.

Peer-review history:

The peer review history for this paper can be accessed here: https://www.sdiarticle5.com/review-history/112703